

## **Surface Mounted Linear Luminaires**

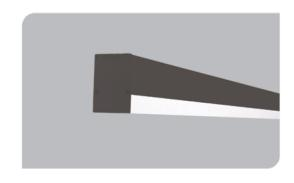
## 

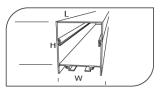
Code
Power (W)
Light Flux (Im)
Light Source
Color Temp
Dimensions (W/L/H mm)
Cut Out (W/L/H mm)
Weight (Kg)
Housing
Paint
Balast
Diffuser
Mounted

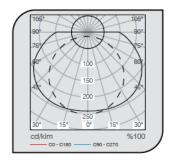
VK213 150LED 28,5 3450 SMD LED SMD LED 41x1500x60

-

Aluminium Electrostatic Powder Coated Vde Approved Driver Opal PMMA Diffuser Surface

















Code	Power (W)	Light Flux (lm)	Light Source	Color Temp	Dimensions (W/L/H mm)	Cut Out (W/L/H mm)	Weight (Kg)
VK213 100LED	19	2300	SMD LED	3000-4000K	41x1000x60	-	-
VK213 120LED	23	2750	SMD LED	3000-4000K	41x1200x60	-	-
VK213 150LED	28,5	3450	SMD LED	3000-4000K	41x1500x60	=	-