


Surface Mounted Linear Luminaires

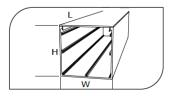
Code
Power (W)
Light Flux (Im)
Light Source
Color Temp
Dimensions (W/L/H mm)
Cut Out (W/L/H mm)
Weight (Kg)
Housing
Paint
Balast
Diffuser
Mounted

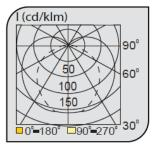
VK110 100LED 19 2300 SMD LED SMD LED

85x1000x80

Aluminium Electrostatic Powder Coated Vde Approved Driver Opal PMMA Diffuser Surface

















Code	Power (W)	Light Flux (lm)	Light Source	Color Temp	Dimensions (W/L/H mm)	Cut Out (W/L/H mm)	Weight (Kg)
VK110 100LED	19	2300	SMD LED	3000-4000K	85x1000x80	-	-
VK110 120LED	23	2750	SMD LED	3000-4000K	85x1200x80	-	-
VK110 150LED	28,5	3450	SMD LED	3000-4000K	85x1500x80	-	-